

### Taking Apart and Taking Over ICS-SCADA Ecosystems

A Case Study of Mitsubishi Electric

Mars Cheng, Selmon Yang November 27, 2021 VORK FROM HOME, Hack into home



Keep the Operation Running

#### Who are we?



#### Mars Cheng Threat Researcher at TXOne Networks

- Spoke at Black Hat, HITB, HITCON, SecTor, ICS Cyber Security Conference, InfoSec Taiwan and etc.
- Instructor of Ministry of National Defense, Ministry of Education, Ministry of Economic Affairs and etc.
- General Coordinator of HITCON 2021
- Vice General Coordinator of HITCON 2020 In Tawah Conference



#### Selmon Yang Staff Engineer at TXOne Networks

- IT/SCADA Protocol Parsing
- Linux Kernel Programming
- Honeypot Deployment & Optimization
- In-depth ICS research specialist
- Has spoken at CYBERSEC, HITB, and HITCON



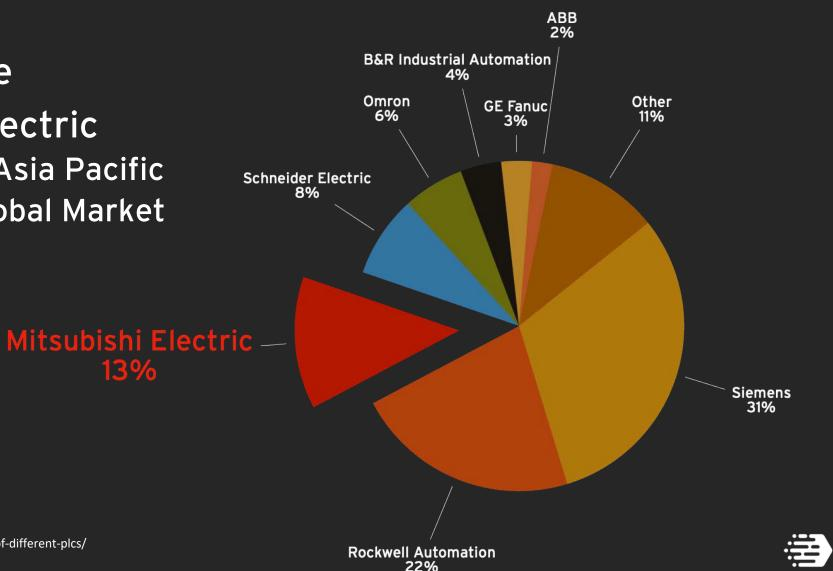
#### Outline

- Modern ICS/SCADA Ecosystems Overview
- Dissect and Compromise Mitsubishi Ecosystems
- A Story of Reporting the Vulnerability
- Mitigation and Closing Remarks





- Market Share
- Mitsubishi Electric
  - Largest in Asia Pacific
  - Top 3 in Global Market



• PLC Manufacturers Ranked in Order of Industrial Automation Net Annual Sales Revenue

Rank	PLC Manufacturers	Industrial Automation Revenue (millions of USD)	Consolidated Revenue (millions of USD)
1	Siemens (Simatic)	\$18,281	\$98,636
2	Mitsubishi Electric (Melsec)	\$13,346	\$41,120
3	Emerson (GE Fanuc)	\$12,202	\$18,372
4	Hitachi	\$8,654	\$86,250
5	Bosch (Rexroth)	\$8,523	\$88,319
6	Schneider Electric (Modicon)	\$7,172	\$30,861
7	Eaton (Cutler-Hammer)	\$7,148	\$21,390
8	Rockwell Automation (Allen Bradley)	\$6,694	\$6,694
9	ABB (B&R Automation)	\$6,273	\$27,978
10	Keyence	\$5,341	\$5,341



https://ladderlogicworld.com/plc-manufacturers/

• Most Popular PLCs – Top 3 Mitsubishi Electric


Market Share Ranking	PLC Manufacturers	PLC Brand Name/s	
1	Siemens	Simatic	
2	2 Rockwell Automation Allen Bradle		
3	3 Mitsubishi Electric Mo		
4	Schneider Electric	Modicon	
5	Omron	Sysmac	
6	Emerson Electric (GE)	RX3i & VersaMax (GE Fanuc)	
7	Keyence	KV & V-8000	
8	ABB (B&R Automation)	AC500 X20 & X90	
9	Bosch	Rexroth ICL	
10	Hitachi	EH & H	



https://ladderlogicworld.com/plc-manufacturers/

© 2021 TXOne Networks Inc.

### Mitsubishi Ecosystem - Scope



→ System Size




https://www.mitsubishielectric.com/fa/products/cnt/plc/pmerit/index.html © 2021 TXOne Networks Inc.

### Mitsubishi PLC Usage









https://www.mitsubishielectric.com/fa/products/cnt/plc/pmerit/case.html © 2021 TXOne Networks Inc.



### Mitsubishi PLCs Usage (Cont.)







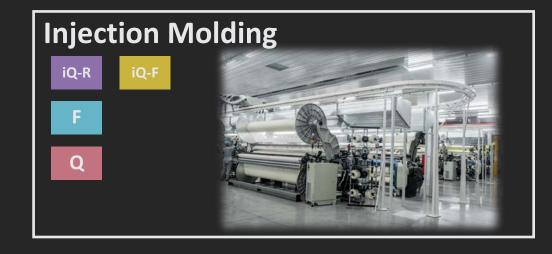





https://www.mitsubishielectric.com/fa/products/cnt/plc/pmerit/case.html © 2021 TXOne Networks Inc.

### Mitsubishi PLCs Application (Cont.)









https://www.mitsubishielectric.com/fa/products/cnt/plc/pmerit/case.html © 2021 TXOne Networks Inc.

#### **Related Work**

- Most ICS research focuses on <u>Siemens-related</u> topics:
  - [BH Europe 2019] Doors of Durin: The Veiled Gate to <u>Siemens S7</u> Silicon
  - [BH USA 2019] Rogue7: Rogue Engineering Station Attacks on <u>Simatic</u> <u>S7 PLCs</u>
  - [BH Europe 2017] The spear to break the security wall of <u>S7CommPlus</u>
  - [BH USA/Asia 2016] PLC-blaster: A worm living solely in the PLC
  - [BH USA 2011 ] Exploiting Siemens Simatic S7 PLCs



#### **Related Work**

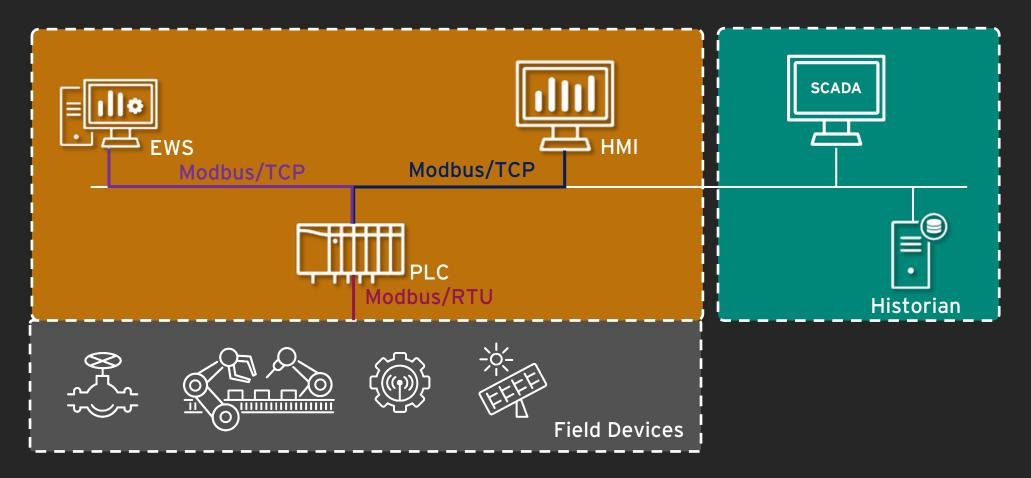
- Other common topics include
  - [BU USA 2021] A Broken Chain: Discovering <u>OPC UA</u> Attack Surface and Exploiting the Supply Chain
  - TRITON, Industroyer, protocols used in building management
  - Attack vectors in different industries including chemical and power plants
  - Security research into ICS-related devices ...
- Even though the <u>Mitsubishi ecosystem plays a pivotal role</u>, we have yet to see any powerful research that gives it focus



### Reviewed Mitsubishi Vulnerabilities

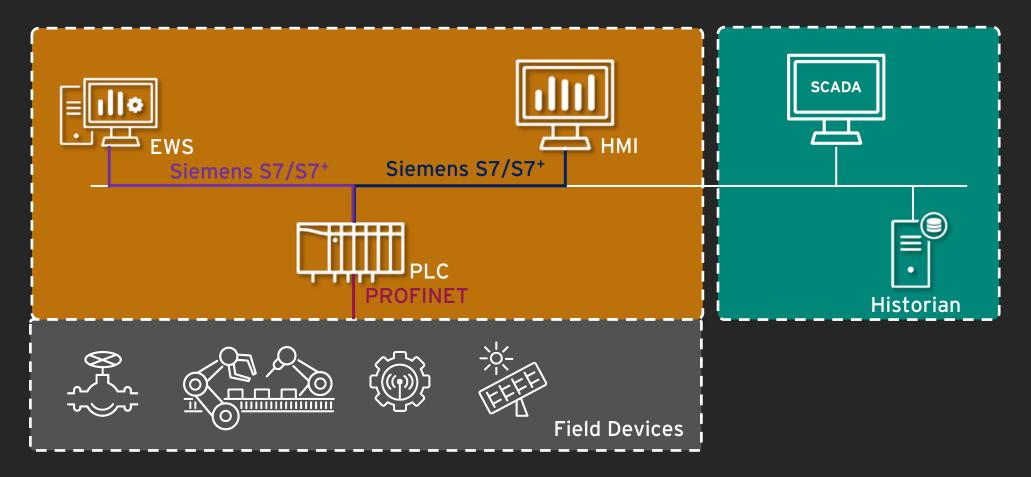
CVE	Advisories_Number	Advisories_Name
CVE-2021-20591	ICSA-21-147-05	Mitsubishi Electric MELSEC iQ-R Series
CVE-2021-20590	ICSA-21-112-02	Mitsubishi Electric GOT
CVE-2021-20589	ICSA-21-131-02	Mitsubishi Electric GOT and Tension Controller
CVE-2021-20588	ICSA-21-049-02	Mitsubishi Electric FA engineering software products (Update A)
CVE-2021-20587	ICSA-21-049-02	Mitsubishi Electric FA engineering software products (Update A)
CVE-2021-20586	ICSA-21-021-04	Mitsubishi Electric MELFA (Update A)
CVE-2020-5675	ICSA-20-343-02	Mitsubishi Electric GOT and Tension Controller (Update A)
CVE-2020-5668	ICSA-20-324-05	Mitsubishi Electric MELSEC iQ-R Series (Update A)
CVE-2020-5666	ICSA-20-317-01	Mitsubishi Electric MELSEC iQ-R Series
CVE-2020-5665	ICSA-20-345-01	Mitsubishi Electric MELSEC iQ-F Series
CVE-2020-5658	ICSA-20-303-02	Mitsubishi Electric MELSEC iQ-R
CVE-2020-5657	ICSA-20-303-02	Mitsubishi Electric MELSEC iQ-R
CVE-2020-5656	ICSA-20-303-02	Mitsubishi Electric MELSEC iQ-R
CVE-2020-5655	ICSA-20-303-02	Mitsubishi Electric MELSEC iQ-R
CVE-2020-5654	ICSA-20-303-02	Mitsubishi Electric MELSEC iQ-R
CVE-2020-5653	ICSA-20-303-02	Mitsubishi Electric MELSEC iQ-R
CVE-2020-5652	ICSA-20-303-01	Mitsubishi Electric MELSEC iQ-R, Q and L Series (Update A)
CVE-2020-5649	ICSA-20-310-02	Mitsubishi Electric GT14 Model of GOT1000 Series
CVE-2020-5648	ICSA-20-310-02	Mitsubishi Electric GT14 Model of GOT1000 Series
CVE-2020-5647	ICSA-20-310-02	Mitsubishi Electric GT14 Model of GOT1000 Series





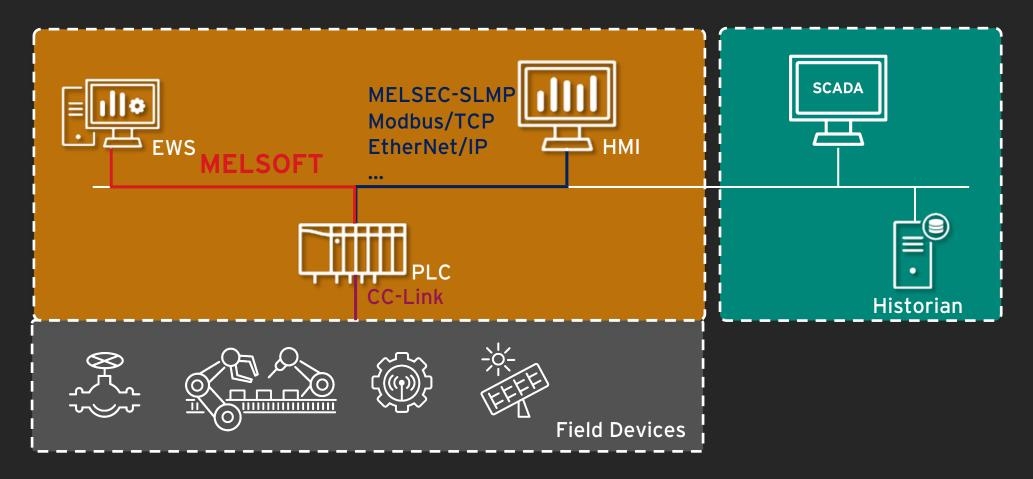


#### Modern ICS/SCADA Ecosystems Overview: Siemens





#### Modern ICS/SCADA Ecosystems Overview: Mitsubishi

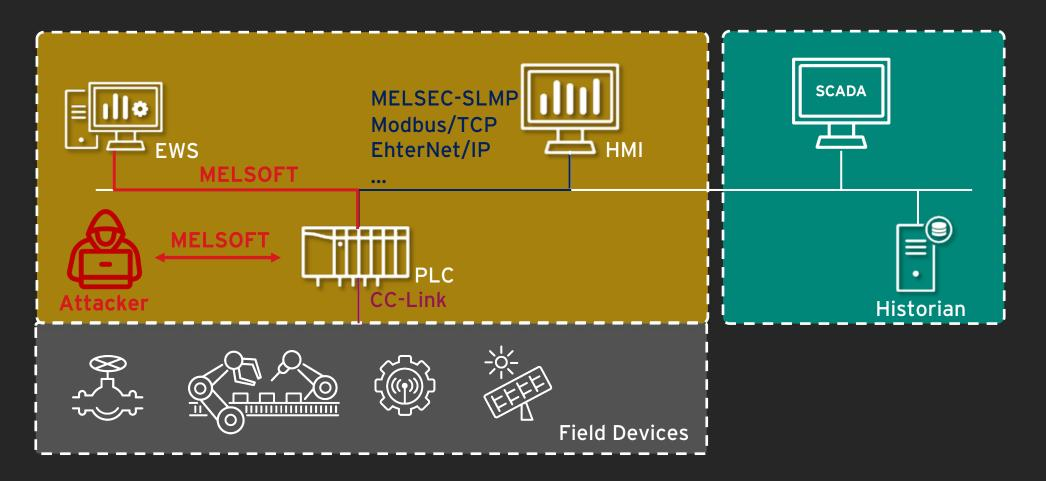




## Dissect and Compromise Mitsubishi Ecosystems



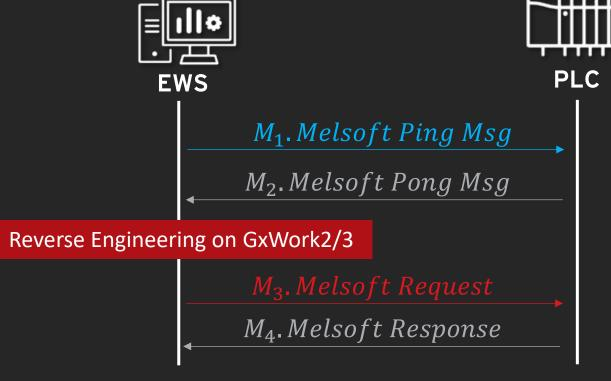
#### How to Compromise Mitsubishi Ecosystems





### **Melsoft Authentication**

• Omit to establish a connection and header, focus on Authentication



#### Send 0x5a0000ff to get Challenge Code

PLC returns the random 10 byte Challenge Code. EWS will calculate the authentication code to pass the authentication based on the 10 byte Challenge Code

EWS will generate 32 byte code and response to PLC with OxO114 to pass the authentication



### **Reverse Engineering GxWork2/3**

MELSOFT Series GX Works2	MELSOFT GX Works3
<u>Project Edit Find/Replace Compile View Online Debug Diagnostics Tool Window H</u> elp	Project Edit Find/Replace Convert View Online Debug Diagnostics Tool Window Help
🔁 3 🗐 🖼 🖼 🐨 🗛 🍳 🧥	1 1 1 1 1 1 1 1 1 1 1 1 1 1 1 1 1 1 1
Navigation 7 ×	Navigation
Project	Pter   the   the
Parts B all Br	登録「鹿」で、反
	Display Target:
PLC Series Selection	Series Selection
PLC Series Selection	Input the Configuration Det 7 ×
PLC Series: OK	Series(5): OK
QCPU (Q mode) Cancel	P Cell Cancel
QCPU (Q mode)	PISCPU QCPU (Q Mode) LCPU
QCPU(A mode)	
ACPU MOTION(SCPU)	
(MOTION(SCPU)	
	Progress # ×
Project	
User Library	
Connection Destination	
*	Connection Destina Be Navigation 🔤 Output 📰 Progress
English NU	



#### • After getting the random 10 byte Challenge Code

```
signed int thiscall calc auth 0114 payload 10018773(int *this, int a2, int a3, BYTE *chanllenge code)
 char v6; // al
  int v7: // est
 int v8: // eax
 char v10[32]; // [esp+Ch] [ebp-6Ch] BYREF
char v11[32]; // [esp+2Ch] [ebp-4Ch] BYREF
 int v12[4]; // [esp+4Ch] [ebp-2Ch] BYREF
 unsigned __int16 v13; // [esp+5Ch] [ebp-1Ch
 unsigned __int16 v14; // [esp+5Eh] [ebp-1Ah]
 unsigned __int16 v15; // [esp+60h] [ebp-18h]
 unsigned __int16 v16; // [esp+62h] [ebp-16h]
  __int16 v17; // [esp+64h] [ebp-14h]
 int v18; // [esp+68h] [ebp-10h] BYREF
 int v19; // [esp+74h] [ebp-4h]
 sub_10062850(&v18);
 (*(void (__thiscall **)(int *, int, int, char *))(v5 + 0x1158))(this, a2, a3, v11);
 LOBYTE(v13) = 0x51 ^ chanllenge code[7]
 HIBYTE(v13) = 0x53 ^ chanllenge_code[3];
 LOBYTE(v14) = 0x4d ^ *chanllenge_code;
 HIBYTE(v14) = 0x2d ^ chanllenge_code[6]
 LOBYTE(v15) = 0x43 ^ chanllenge_code[5];
 HIBYTE(v15) = 0x4c ^ chanllenge code[2];
 LOBYTE(v16) = 0x45 ^ chanllenge_code[4];
 HIBYTE(v16) = _0x45 ^ chanllenge_code[1];
 v6 = chanllenge_code[9];
 LOBYTE(v17) = chanllenge_code[8];
 HIBYTE(v17) = v6;
           + VID + VID + VI4 == VI/
   sub_10062C3E((int)v11, (int)v12, 16, (int)v10);
   v8 = (*(int (__thiscall **)(int *, char *))(*this + 0x1114))(this, v10);
   if ( v8 )
```

**1.**  $Xored\_buffer = Challenge Code \oplus xor\_base\_hex$ 

 $xor_base_hex =$ {0x4d, 0x45, 0x4c, 0x53, 0x45, 0x43, 0x2d, 0x51, 0x00, 0x00}

#### 2. Change the Xored\_buffer place

 $tmp\_buf8[0] = xored\_buf[7]$   $tmp\_buf8[1] = xored\_buf[3]$   $tmp\_buf8[2] = xored\_buf[0]$   $tmp\_buf8[3] = xored\_buf[6]$   $tmp\_buf8[4] = xored\_buf[5]$   $tmp\_buf8[5] = xored\_buf[2]$   $tmp\_buf8[6] = xored\_buf[4]$   $tmp\_buf8[8] = xored\_buf[4]$  $tmp\_buf8[9] = xored\_buf[8]$ 



#### • After getting the random 10 byte Challenge Code

```
signed int __thiscall calc_auth_0114_payload_10018773(int *this, int a2, int a3, _BYTE *chanllenge_code)
 char v6; // al
  int v7: // est
 int v8: // eax
 char v10[32]; // [esp+Ch] [ebp-6Ch] BYREF
 char v11[32]; // [esp+2Ch] [ebp-4Ch] BYREF
 int v12[4]; // [esp+4Ch] [ebp-2Ch] BYREF
 unsigned __int16 v13; // [esp+5Ch] [ebp-1Ch
  unsigned __int16 v14; // [esp+5Eh] [ebp-1Ah]
  unsigned __int16 v15; // [esp+60h] [ebp-18h]
 unsigned __int16 v16; // [esp+62h] [ebp-16h]
  __int16 v17; // [esp+64h] [ebp-14h]
 int v18; // [esp+68h] [ebp-10h] BYREF
 int v19; // [esp+74h] [ebp-4h]
sub_10062850(&v18);
 v19 = 0;
 (*(void (__thiscall **)(int *, int, int, char *))(v5 + 0x1158))(this, a2, a3, v11);
 LOBYTE(v13) = 0x51 ^ chanllenge code[7];
 HIBYTE(v13) = 0x53 ^ chanllenge_code[3];
 LOBYTE(v14) = 0x4d ^ *chanllenge_code
 HIBYTE(v14) = 0x2d ^ chanllenge_code[6]
 LOBYTE(v15) = 0x43 ^ chanllenge_code[5];
 HIBYTE(v15) = 0x4c ^ chanllenge code[2];
 LOBYTE(v16) = 0x45 ^ chanllenge_code[4];
 HIBYTE(v16) = 0x45 ^ chanllenge code[1];
 v6 = chanllenge_code[9];
 LOBYTE(v17) = chanllenge_code[8];
  if (v16 + v15 + v13 + v14 == v17)
   sub_10062C3E((int)v11, (int)v12, 16, (int)v10);
   v8 = (*(int (__thiscall **)(int *, char *))(*this + 0x1114))(this, v10);
   if ( v8 )
    v7 = v8:
```

#### 3. Convert tmp\_buf to short variable

tmp\_buf16[0] = \*(uint16\_t \*)(&tmp\_buf8[0]); tmp\_buf16[1] = \*(uint16\_t \*)(&tmp\_buf8[2]); tmp\_buf16[2] = \*(uint16\_t \*)(&tmp\_buf8[4]); tmp\_buf16[3] = \*(uint16\_t \*)(&tmp\_buf8[6]); tmp\_buf16[4] = \*(uint16\_t \*)(&tmp\_buf8[8]);

#### 4. Verify PLC 10 bytes Challenge Code , Sum the tmp\_buf

buf16\_sum = tmp\_buf16[0] + tmp\_buf16[1] + tmp\_buf16[2] + tmp\_buf16[3]; if (tmp\_buf16[4] != buf16\_sum)

return -1;



© 2021 TXOne Networks Inc.

#### • After getting the random 10 byte Challenge Code

```
lsigned int __thiscall calc_auth_0114_payload_10018773(int *this, int a2, int a3, _BYTE *chanllenge_code)
     char v6; // al
     int v7; // esi
     int v8: // eax
     char v10[32]; // [esp+Ch] [ebp-6Ch] BYREF
    char v11[32]; // [esp+2Ch] [ebp-4Ch] BYREF
     int v12[4]; // [esp+4Ch] [ebp-2Ch] BYREF
     unsigned __int16 v13; // [esp+5Ch] [ebp-1Ch
     unsigned __int16 v14; // [esp+5Eh] [ebp-1Ah]
     unsigned __int16 v15; // [esp+60h] [ebp-18h]
     unsigned __int16 v16; // [esp+62h] [ebp-16h]
      __int16 v17; // [esp+64h] [ebp-14h]
     int v18; // [esp+68h] [ebp-10h] BYREF
    sub_10062850(&v18);
     (*(void (__thiscall **)(int *, int, int, char *))(v5 + 0x1158))(this, a2, a3, v11);
     LOBYTE(v13) = 0x51 ^ chanllenge code[7];
     HIBYTE(v13) = 0x53 ^ chanllenge_code[3];
     LOBYTE(v14) = 0x4d ^ *chanllenge_code;
     HIBYTE(v14) = 0x2d ^ chanllenge_code[6]
     LOBYTE(v15) = 0x43 ^ chanllenge_code[5];
     HIBYTE(v15) = 0x4c ^ chanllenge code[2];
     LOBYTE(v16) = 0x45 ^ chanllenge_code[4];
     HIBYTE(v16) = _0x45 ^ chanllenge_code[1];
     v6 = chanllenge_code[9];
     LOBYTE(v17) = chanllenge_code[8];
      if (v16 + v15 + v13 + v14 == v17)
•
•
•
       sub_10062C3E((int)v11, (int)v12, 16, (int)v10);
       v8 = (*(int (__thiscall **)(int *, char *))(*this + 0x1114))(this, v10);
       if ( v8 )
        v7 = v8;
```

© 2021 TXOne Networks Inc.

#### 5. Retrieve 4 short variables to integer variables

tmp\_buf32[0] = tmp\_buf16[3] \* tmp\_buf16[1]; tmp\_buf32[1] = tmp\_buf16[3] \* tmp\_buf16[0]; tmp\_buf32[2] = tmp\_buf16[3] \* tmp\_buf16[2]; tmp\_buf32[3] = tmp\_buf16[3] \* tmp\_buf16[3];

Go to function sub\_10062C3E



```
1int __stdcall sub_10062C3E(int a1, int a2, int a3, int a4)
  3 int v4; // ecx
   6 DWORD v8[26]: // [esp+8h] [ebp-60h] BYREF
     char _5cdb[32]; // [esp+70h] [ebp+8h] BYREF
     char Output[64]; // [esp+90h] [ebp+28h] BYREF
     memset(Output, 0x36, sizeof(Output));
     v4 = 0:
     v5 = a1 - (_DWORD)Output;
       Output[v4] ^= Output[v4 + v5];
0 16
        ++v4:
     while ( v4 < 32 );
0 18
     sub 10062860(v8);
0 19
     sub_10062B7B((int)v8, (int)Output, 64);
0 20
     sub 10062B7B((int)v8, a2, a3);
0 21
     sub_10062BC6(v8, _5cdb);
22
     memset(Output, 92, sizeof(Output));
0 23
24 for ( i = 0; i < 32; ++i )</p>
       Output[i] ^= Output[i + v5];
25
     sub_10062860(v8);
26
     sub_10062B7B((int)v8, (int)Output, 64);
0 27
28
     sub_10062B7B((int)v8, (int)_5cdb, 32);
     sub_10062BC6(v8, a4);
0 29
     sub_10062860(v8);
0 30
     memset(Output, 0, 0x20u);
0 31
     memset(_5cdb, 0, sizeof(_5cdb));
0.32
33 return 0;
0 34 }
```

© 2021 TXOne Networks Inc.

#### 6. Use a pre-defined 32 byte code (generated by sub\_10005cdb) to generate 32 bytes hex

uint8\_t array\_5cdb[32] =

0xb0, 0x7e, 0x32, 0x90, 0xb7, 0xc9, 0xa6, 0xa7, 0xe4, 0x92, 0x8b, 0x9d, 0x7d, 0x62, 0xbb, 0x6b, 0x62, 0xdc, 0x64, 0x5d, 0xd7, 0x51, 0x68, 0xd2, 0x66, 0xf7, 0xd0, 0x2b, 0xb1, 0x1a, 0xa2, 0x9f

};

#### 7. Generate 64 bytes Output buffer

memcpy(&out\_buf[0], array\_5cdb, 32); memcpy(&out\_buf[32], &tmp\_buf32[0], 16); memcpy(&out\_buf[48], &tmp\_buf8[0], 10); out\_buf[58] = 0x00; out\_buf[59] = 0x00; out\_buf[60] = 0x20; out\_buf[61] = 0xf2; out\_buf[62] = 0x08; out\_buf[63] = 0x19;



```
1int __stdcall sub_10062C3E(int a1, int a2, int a3, int a4)
  2{
   3 int v4; // ecx
  6 _DWORD v8[26]; // [esp+8h] [ebp-60h] BYREF
     char _5cdb[32]; // [esp+70h] [ebp+8h] BYREF
     char Output[64]; // [esp+90h] [ebp+28h] BYREF
     memset(Output, 0x36, sizeof(Output));
     v4 = 0:
     v5 = a1 - (_DWORD)Output;
      do
       Output[v4] ^= Output[v4 + v5];
        ++v4:
     while ( v4 < 32 );
     sub 10062860(v8);
     sub_10062B7B((int)v8, (int)Output, 64);
     sub 10062B7B((int)v8, a2, a3);
0 21
     sub_10062BC6(v8, _5cdb);
0 22
     memset(Output, 92, sizeof(Output));
     for ( i = 0; i < 32; ++i )
24
       Output[i] ^= Output[i + v5];
0.25
     sub_10062860(v8);
     sub_10062B7B((int)v8, (int)Output, 64);
0 27
     sub_10062B7B((int)v8, (int)_5cdb, 32);
28
     sub_10062BC6(v8, a4);
0 29
     sub_10062860(v8);
0.30
     memset(Output, 0, 0x20u);
0 31
     memset(_5cdb, 0, sizeof(_5cdb));
0.33
     return 0;
34 }
```

© 2021 TXOne Networks Inc.

#### 8. Generate 64 bytes array with the value is 0x36

#### 9. Perform exclusive-OR on the first 32 bytes and \_5cdb array

#### Go to function sub\_10062860



```
int __stdcall sub_10062860(_DWORD *a1)
   _DWORD *v1; // eax
  int v2; // edx
  v1 = a1;
  v2 = 8;
     *v1 = *(_DWORD *)((char *)v1 + &unk_10127E68 - (_UNKNOWN *)a1);
                unk_10127E68 db 67h ; g
                           db 0F5h
                           db Ø
                           db ØCD
                           db ØE
```

#### 10. Generate a 104 byte array, and copy unk\_10127E68 to the first 32 bytes

uint8\_t array\_62860[32] =

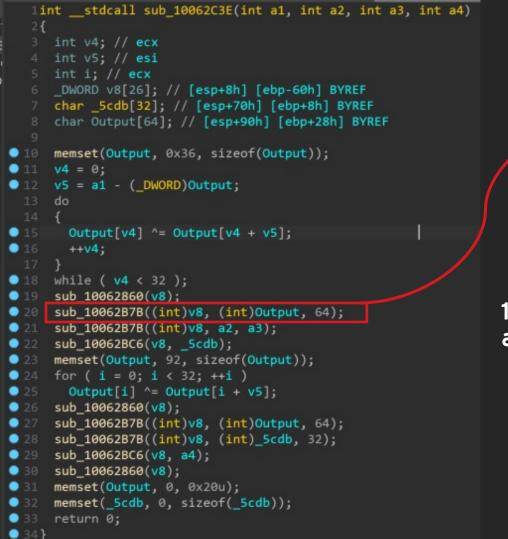
0x67, 0xe6, 0x09, 0x6a, 0x85, 0xae, 0x67, 0xbb, 0x72, 0xf3, 0x6e, 0x3c, 0x3a, 0xf5, 0x4f, 0xa5, 0x7f, 0x52, 0x0e, 0x51, 0x8c, 0x68, 0x05, 0x9b, 0xab, 0xd9, 0x83, 0x1f, 0x19, 0xcd, 0xe0, 0x5b

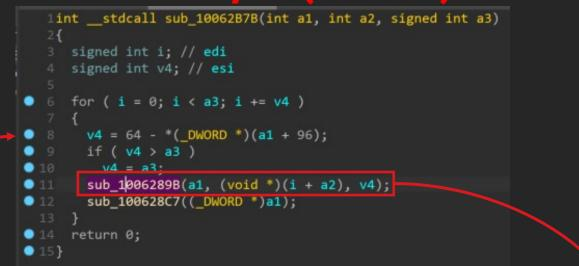
};

11. Copy 64 bytes from array\_104bytes, and fill 0 in the last 8 bytes

array_62860(32bytes)	array_104bytes(64 bytes)	0*8 bytes
	104 Byte Array	








12. Handle last 8 bytes of 104 bytes array. Set last 8 bytes as 2 integer variable, and add the value 0x40

```
1 int __stdcall sub_1006289B(int a1, void *Src, size_t Size)
2{
3 memcpy((void *)(a1 + *(_DWORD *)(a1 + 96) + 32), Src, Size);
4 *(_DWORD *)(a1 + 96) += Size;
5 *(_DWORD *)(a1 + 100) += Size;
6 return 0;
7}
```



1int \_\_stdcall sub\_10062C3E(int a1, int a2, int a3, int a4) 3 int v4; // ecx \_DWORD v8[26]; // [esp+8h] [ebp-60h] BYREF char \_5cdb[32]; // [esp+70h] [ebp+8h] BYREF char Output[64]; // [esp+90h] [ebp+28h] BYREF memset(Output, 0x36, sizeof(Output)); v4 = 0: 0 11 v5 = a1 - (\_DWORD)Output; Output[v4] ^= Output[v4 + v5]; 0 16 ++v4: while ( v4 < 32 ); 0 18 sub 10062860(v8); 0 19 sub 10062B7B((int)v8, (int)Output, 64); 0 20 sub\_10062B7B((int)v8, a2, a3); 0 21 0 22 SUD\_10062BC6(V8, \_5cdb); memset(Output, 92, sizeof(Output)); 0 23 for ( i = 0; i < 32; ++i ) 24 Output[i] ^= Output[i + v5]; 0.25 sub 10062860(v8); 0 26 sub\_10062B7B((int)v8, (int)Output, 64); 0 27 sub\_10062B7B((int)v8, (int)\_5cdb, 32); 0.28 sub 10062BC6(v8, a4); 29 sub 10062860(v8); 0 30 memset(Output, 0, 0x20u); 0 31 memset(\_5cdb, 0, sizeof(\_5cdb)); 0 33 return 0; 34 }

signed int i; // edi signed int v4; // esi 38 if ( (int)a1[24] >= 64 ) v2 = (unsigned \_\_int8 \*)(a1 + 8); \*v3 = \*v2 << 24; LOBYTE(v6) = 0;HIBYTE(v6) = \*++v5;\*v3 |= \*++v5; 13. Run the calculation, update the first 32 while ( v4 ); v34 = 48;bytes of 104 bytes array \*v3 = \*(v3 - 7)+  $((v_{35} >> 10) \land ((v_{35} << 13) | (v_{35} >> 19)) \land ((v_{35} << 15) | (v_{35} >> 17)))$ + (((unsigned int)\*(v3 - 15) >> 3) ^ (((unsigned int)\*(v3 - 15) >> 7) | (\*(v3 - 15) << 25)) ^ ((\*(v3 - 15) << 14) | ((unsigned int)\*(v3 - 15) >> 18))); while ( v34 ); v9 = a1[4];v29 = 0;v30 = a1[2];v34 = a1[3];v32 = a1[5];v31 = a1[6];v36 = v8: v28 = 64;



```
1int __stdcall sub_10062C3E(int a1, int a2, int a3, int a4)
  3 int v4; // ecx
  6 _DWORD v8[26]; // [esp+8h] [ebp-60h] BYREF
  7 char _5cdb[32]; // [esp+70h] [ebp+8h] BYREF
     char Output[64]; // [esp+90h] [ebp+28h] BYREF
10 memset(Output, 0x36, sizeof(Output));
     v4 = 0:
     v5 = a1 - (_DWORD)Output;
       Output[v4] ^= Output[v4 + v5];
0 15
0 16
       ++v4:
17 }
18 while ( v4 < 32 );</p>
     sub 10062860(v8);
0 19
21 sub_10062B7B((int)v8, a2, a3);
22 sub_10062BC6(v8, _5cdb);
23 memset(Output, 92, sizeof(Output));
24 for ( i = 0; i < 32; ++i )</p>
Output[i] ^= Output[i + v5];
     sub_10062860(v8);
26
     sub_10062B7B((int)v8, (int)Output, 64);
27
28
     sub_10062B7B((int)v8, (int)_5cdb, 32);
     sub_10062BC6(v8, a4);
0 29
30 sub 10062860(v8);
31 memset(Output, 0, 0x20u);
    memset(_5cdb, 0, sizeof(_5cdb));
0 32
33 return 0;
0 34 }
```

14. Execute sub\_10062B7B, then update the 104 byte array based on the computed challenge code.

15. Execute sub\_10062BC6, update the value in offset 0x30 is 0x80 of 104 bytes array, offset 0x60 add 1

```
1int stdcall sub 10062BC6( DWORD * 104bytes array, BYTE *a2)
     *(( BYTE *) 104bytes array + 104bytes array[0x18]++ + 0x20) = 0x80;
•
  4 if ( 104bytes array[24] + 8 > 0x40 )
•
       sub_10062AC5(_104bytes_array, 0);
•
       sub 100628C7( 104bytes array);
sub_10062AC5(_104bytes_array, 1);
0 9
     sub 10062AF7((int) 104bytes_array);
0 10
     sub_100628C7(_104bytes_array);
• 11
     sub_10062B49((int)_104bytes_array, a2);
0 12
13 return 0;
014
```



```
int stdcall sub 10062BC6( DWORD * 104bytes array, BYTE *a2)
                                                                  17. Update 104 bytes array buffer
   *((_BYTE *)_104bytes_array + _104bytes_array[0x18]++ + 0x20) = 0x80;
   if ( 104bytes array[24] + 8 > 0x40 )
                                                                           From offset 0x58, set 4 bytes 0.
    update_specific_bytes_10062AC5(_104bytes_array, 0);
                                                                           Offset 0x64 is integer variable, left shift 3 bit, and SWAP It to offest
     update_first32bytes_100628C7(_104bytes_array);
                                                                           0x5c.
   update specific bytes 10062AC5( 104bytes array, 1);
                                                                           Offset 0x50 add 0x8
   sub_10062AF7((int)_104bytes_array);
   update first32bytes 100628C7( 104bytes array);
   sub_10062B49((int)_104bytes_array, a2);
   return 0:
                                                                                        int __stdcall sub_10062AF7(int _104bytes_array)
                                                                                          int v1; // esi
16. Update 104 bytes array buffer, from offset 0x31, set 27
                                                                                          int v2; // ebx
bytes 0, offset 0x60 add 0x27
                                                                                          v1 = *(_DWORD *)(_104bytes_array + 0x60);
             int stdcall sub 10062AC5(int 104bytes array, int a2)
                                                                                          v2 = 8 * *(_DWORD *)(_104bytes_array + 0x64);
                                                                                          memset((void *)(v1 + _104bytes_array + 0x20), 0, 4u);
               int v2; // eax
               size_t v3; // edi
                                                                                          v1 += 4;
                                                                                          *(_BYTE *)(v1 + _104bytes_array + 0x20) = HIBYTE(v2);
               v2 = *(_DWORD *)(_104bytes_array + 96);
                                                                                           *(_BYTE *)(++v1 + _104bytes_array + 0x20) = BYTE2(v2);
               v3 = 64 - v2;
                                                                                           *(_BYTE *)(++v1 + _104bytes_array + 0x20) = BYTE1(v2);
               if ( a2 )
                                                                                           *( BYTE *)(++v1 + _104bytes_array + 0x20) = v2;
                 v3 -= 8;
                                                                                           *(_DWORD *)(_104bytes_array + 0x60) = v1 + 1;
               memset((void *)(v2 + _104bytes_array + 32), 0, v3);
                                                                                          return 0;
               *(_DWORD *)(_104bytes_array + 96) += v3;
               return 0;
```

```
int __stdcall sub_10062BC6(_DWORD *_104bytes_array, _BYTE *a2)
{
    *((_BYTE *)_104bytes_array + _104bytes_array[0x18]++ + 0x20) = 0x80;
    if ( _104bytes_array[24] + 8 > 0x40 )
    {
        update_specific_bytes_10062AC5(_104bytes_array, 0);
        update_first32bytes_100628C7(_104bytes_array);
    }
    update_specific_bytes_10062AC5(_104bytes_array, 1);
    sub_10062AF7((int)_104bytes_array);
    update_first32bytes_100628C7(_104bytes_array);
    sub_10062B49((int)_104bytes_array, a2);
    return 0;
}
```

#### 18. Update 104 bytes array to 136 bytes

- First 32 bytes as 8 integer variable, add 32 bytes (8 integer variable) on offset 0x0104, and SWAP it.
- 104+32=136 bytes

```
int __stdcall sub_10062B49(int _104bytes_array, _BYTE *a2)
  _BYTE *v3; // ecx
 int v4; // esi
  _BYTE *v5; // eax
  v3 = (BYTE *)(104bytes array + 2);
  v4 = 8;
  do
    *a2 = v3[1];
    v5 = a2 + 1;
    *v5++ = *v3;
    *v5++ = *(v3 - 1);
    *v5 = *(v3 - 2);
    a2 = v5 + 1;
    v3 += 4;
    --v4:
  while ( v4 );
  return 0:
```

int \_\_stdcall sub\_10062C3E(int a1, int computed\_challenge\_code, int a3, int a4)

```
_DWORD bytes_array[26]; // [esp+8h] [ebp-60h] BYREF
char _5cdb[32]; // [esp+70h] [ebp+8h] BYREF
char Output[64]; // [esp+90h] [ebp+28h] BYREF
memset(Output, 0x36, sizeof(Output));
v4 = 0;
v5 = a1 - (_DWORD)Output;
  Output[v4] ^= Output[v4 + v5];
  ++v4;
while ( v4 < 32 );
gen_bytes_10062860(bytes_array);
sub_10062B7B((int)bytes_array, (int)Output, 64);
sub_10062B7B((int)bytes_array, computed challenge_code, a3);
sub 10062BC6(bytes array, 5cdb):
memset(Output, 0x5C, sizeof(Output));
for ( i = 0; i < 32; ++i )
Output[i] ^= Output[i + v5];
gen bytes 10062860(bytes array);
sub_10062B7B((int)bytes_array, (int)Output, 64);
sub_10062B7B((int)bytes_array, (int)_5cdb, 32);
sub_10062BC6(bytes_array, (_BYTE *)a4);
gen_bytes_10062860(bytes_array);
memset(Output, 0, 0x20u);
memset(_5cdb, 0, sizeof(_5cdb));
return 0;
```

19. From offset 0x136, set 0x5c bytes value as 0x40. Byte Array is 200 byte now

**20.** Exclusive-OR the last 32 bytes in the 200 byte array with Output(first 32 bytes of 64 bytes), **and store to 200 byte array** 

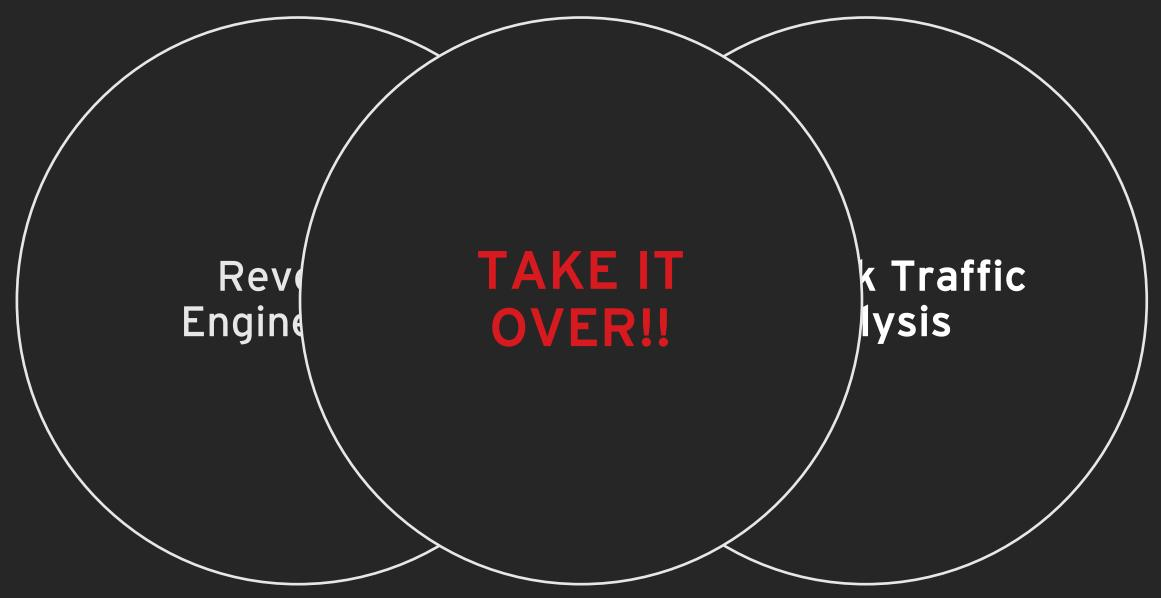
Repeat the same function behavior based on 200 bytes.



• After getting the final 200 bytes, the first 32 byte is the MS authentication function needs.

```
if (v16 + v15 + v13 + v14 == v17)
  computed_challenge_code[0] = v16 * v14;
  computed_challenge_code[3] = v16 * v16;
  computed challenge_code[1] = v16 * v13;
  computed_challenge_code[2] = v16 * v15;
  sub_10062C3E((int)v11, (int)computed_challenge_code, 16, (int)v10);
 v8 = (*(int (__thiscall **)(int *, char *))(*this + 0x1114))(this, v10);
  if ( v8 )
    v7 = v8:
  else
    v7 = 0;
else
  v7 = 0 \times 1802007;
v19 = -1:
sub 10062859(&v18);
return v7;
```







#### Making a Protocol Analysis Tool

• We built a Wireshark Lua Plugin for the MELSOFT Protocol







#### M<sub>1</sub>.Melsoft Ping Msg

M<sub>2</sub>.Melsoft Pong Msg

M<sub>3</sub>.Melsoft Request

M<sub>4</sub>. Melsoft Response

M<sub>5</sub>.Melsoft Request

M<sub>6</sub>. Melsoft Response

*M*<sub>7</sub>.*Melsoft Request* 

M<sub>8</sub>. Melsoft Response

#### Send Ox5a0000ff to get Challenge Code

PLC returns the 10-byte Challenge Code

Overwrite PLC Program - OxO114 to pass the Authentication

Overwrite PLC Program - 0x1002 Remote STOP

Overwrite PLC Program - 0x1827 MC Open File







M9. Melsoft Request

M<sub>10</sub>. Melsoft Response

*M*<sub>11</sub>.*Melsoft Request* 

M<sub>12</sub>. Melsoft Response

M<sub>13</sub>. Melsoft Request

M<sub>14</sub>. Melsoft Response

M<sub>15</sub>. Melsoft Request

M<sub>16</sub>. Melsoft Response

Overwrite PLC Program - Ox1811 MC Search Directory/File

Overwrite PLC Program - Ox1810 MC Read Directory/File

Overwrite PLC Program - 0x1829 MC Write to File

Overwrite PLC Program - Ox182C Update File Size



© 2021 TXOne Networks Inc.





M<sub>17</sub>. Melsoft Request

M<sub>18</sub>. Melsoft Response

M<sub>19</sub>. Melsoft Request

M<sub>20</sub>. Melsoft Response

M<sub>21</sub>. Melsoft Request

M<sub>22</sub>. Melsoft Response

M<sub>23</sub>. Melsoft Request

M<sub>24</sub>. Melsoft Response

Overwrite PLC Program - 0x1826 MC Modify File Creation Date and Time

Overwrite PLC Program - Ox1837 Close File

Overwrite PLC Program - Ox1836 Write File Modifications to Storage

Overwrite PLC Program - 0x1001 MC Remote Run



© 2021 TXOne Networks Inc.





	Overwrite PEC F	rogram
M <sub>1</sub> .Melsoft Ping Msg	Peresponse with Fredrik	
M <sub>2</sub> .Melsoft Pong Msg	10         4.15591         192.168.3.40         192.168.3.11         MELSOFT         82           11         4.15594         192.168.3.11         192.168.3.40         TCP         54           12         4.15860         192.168.3.11         192.168.3.40         MELSOFT         125	Info MELSOFT CHAL REQ MELSOFT CHAL RES 60542 → 5007 [ACK] Seq=5 Ack=29 Win=64212 Len=0 MELSOFT REQ
M <sub>3</sub> . Melsoft Request	14         4.17144         192.168.3.11         192.168.3.40         MELSOFT         95           15         4.17524         192.168.3.40         192.168.3.11         MELSOFT         95           ↓         16         4.17593         192.168.3.11         192.168.3.40         MELSOFT         113	MELSOFT RES MELSOFT RES MELSOFT RES MELSOFT RES
$_{\clubsuit}$ Melsoft Response		MELSOFT REQ
M <sub>5</sub> . Melsoft Request	ID-2: 0x0011100 ID-3: 0x0000 Data Len: 0x0016 (22) MSG Type ID: 0x080c009c ~ Sub-Header	
M <sub>6</sub> . Melsoft Response	Error Code: 0x0000 Reserved-2: 0000040400000000 Command: 0x1827 (MC Open File) Sequence-2: 0x0003	
M <sub>7</sub> . Melsoft Request	0000       08       00 27       d9       38       78       58       52       8a       ed       cc       d8       08       04       50       ·····E-         0010       00       53       00       60       00       40       6       f3       1b       co       a8       03       22       co       a8       ·····E-       ·····E-       ·····E-       ·····E-       ·····E-       ······E-       ·····E-       ·····E-       ·····E-       ·····E-       ·····E-       ·····E-       ······E-       ·····E-       ·····E-       ·····E-       ·····E-       ······E-       ······E-       ······E-       ······E-       ······       ······E-       ······       ·······       ······       ······       ······       ······       ······       ······       ······       ······       ······       ······       ······       ······       ······       ······       ······       ·······       ·······       ······       ·······       ······       ······       ······       ······       ······       ······       ······       ······       ·····       ······       ······       ······       ······       ······       ······       ······       ······       ······       ·······	
$M_8$ . Melsoft Response	Error Code (ms_proto.errcode), 2 bytes	Packets: 49 · Displayed: 49 (100.0%) Profile

Quarwrite Du Co Dra



file: Default







*M*<sub>10</sub>. *Melsoft Response* 

*M*<sub>11</sub>.*Melsoft Request* 

M<sub>12</sub>. Melsoft Response

M<sub>13</sub>. Melsoft Request

M<sub>14</sub>. Melsoft Response

M<sub>15</sub>. Melsoft Request

M<sub>16</sub>. Melsoft Response

#### Overwrite PLC Program Responseswith Eldor Code 3x00000

Ma		Course	Destination	Drotocol		Info		
No.	Time	Source	Destination	Protocol	Length		141	
	4.18303	192.168.3.40	192.168.3.11	MELSOFT		MELSOFT F		
		192.168.3.11	192,168,3,40	MELSOFT		MELSOFT F		
		192.168.3.40	192,168,3,11	MELSOFT		MELSOFT F		
		192.168.3.11	192.168.3.40	MELSOFT		MELSOFT F		
		192.168.3.40	192.168.3.11	MELSOFT		MELSOFT F		U.
		192.168.3.11	192.168.3.40	MELSOFT		MELSOFT F		
		192.168.3.40	192.168.3.11	MELSOFT		MELSOFT F		
		192.168.3.11	192.168.3.40	MELSOFT				
						MELSOFT F		
		192.168.3.40	192.168.3.11	MELSOFT	95	MELSOFT F	(ES	
		1: 00001111070	10					
	ID-1: 0×0							
	ID-2: 0x0							
	ID-3: 0x0							
		0x0014 (20)						
	MSG Type	ID: 0x080c009c						
	Sub-Header							
	Error Cod	le: 0x0000						
	Reserved-	2: 00000404000	00000					1
	Command:	0x182c						
	Sequence-	2: 0x0008						
0000		9 38 78 58 52		0				
0010 0020		b 00 00 40 06	f3 18 c0 a8 03 28 c0 a8 79 44 8f e8 c6 79 50 18	·u···a···(·· ····∨D···vP·				
0030		c 00 00 d7 00	07 00 00 11 11 07 00 00	yd yp				
0040			00 14 00 9c 00 0c 08 00					
0050			00 18 2c 08 00 00 00	The second second parts and				
- O 🖬	Error Code (I	ms_proto.errcode),2	bytes				Packets: 49 · Displayed: 49 (100.0%)	Profile: Default







M<sub>17</sub>.Melsoft Request

M<sub>18</sub>. Melsoft Response

M<sub>19</sub>. Melsoft Request

M<sub>20</sub>. Melsoft Response

M<sub>21</sub>. Melsoft Request

M<sub>22</sub>. Melsoft Response

M<sub>23</sub>. Melsoft Request

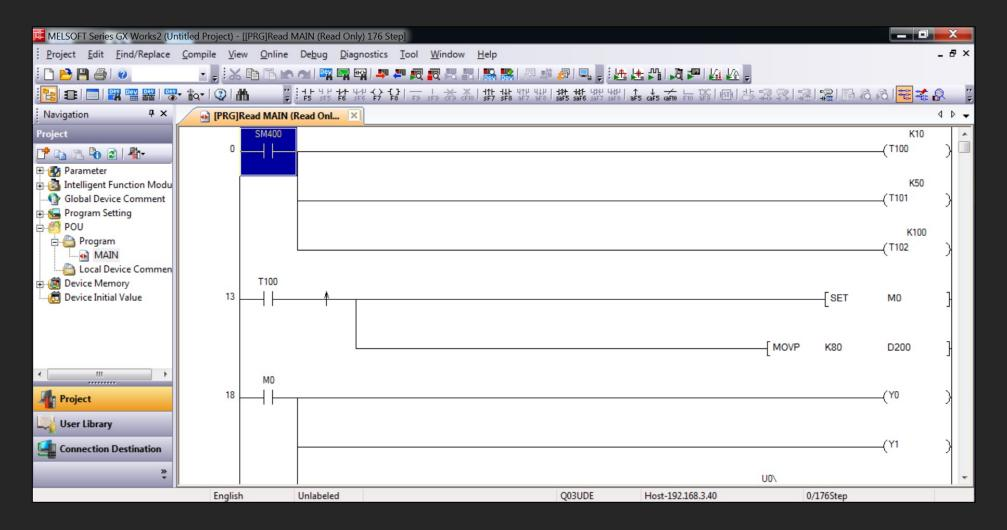
M<sub>24</sub>. Melsoft Response

#### overwitte plopfogram other processes and time

c.       Time       [Source       Destination       Protocol       [Length       Info         30       4.19564       192.168.3.11       192.168.3.14       192.168.3.11       192.168.3.11       192.168.3.11       192.168.3.11       192.168.3.11       192.168.3.14       192.	-1-	1	· · · · · ·	I Darataratara	I Distant	ماهست ا		-4-						
31       4.19926_       192.168.3.11       MELSOFT       95       MELSOFT RES         32       4.19870_       192.168.3.11       192.168.3.40       MELSOFT       93       MELSOFT RES         33       4.49830_       192.168.3.11       192.168.3.40       TCP       93       MELSOFT RES         34       4.49352_       192.168.3.11       192.168.3.40       TCP       95       MELSOFT RES         35       4.79356_       192.168.3.11       MELSOFT       95       MELSOFT REQ         35       4.79356_       192.168.3.11       MELSOFT       95       MELSOFT REQ         36       4.79356_       192.168.3.11       MELSOFT       95       MELSOFT REQ         36       4.79356_       192.168.3.11       MELSOFT       95       MELSOFT REQ         37       4.79566_       192.168.3.11       MELSOFT       95       MELSOFT REQ         38       4.83898_       192.168.3.11       MELSOFT       95       MELSOFT REQ         39       NTCP       54       66542 - 5007       ACK_3 Seq=2779       ACK=565       Win=64042       Len=0         39       NTCP       NoBed0000       ACCes       NoBed00000       ACCes       Seq=2779       ACK=565 <td>No.</td> <td></td>	No.													
32       4.1997e. 102.168.3.11       192.168.3.40       MELSOFT       93       MELSOFT RE0         33       4.40303. 192.168.3.11       192.168.3.10       TCP       93       TCP Retransmission] 60542 + 5007 [PSH, ACK] Seq=2597 Ack=483         34       4.79354. 192.168.3.10       192.168.3.11       MELSOFT       97       MELSOFT RE5         35       4.79354. 192.168.3.10       192.168.3.11       MELSOFT       97       MELSOFT RE5         36       4.79354. 192.168.3.10       192.168.3.11       MELSOFT       97       MELSOFT RE5         36       4.79354. 192.168.3.11       192.168.3.11       MELSOFT       95       MELSOFT RE5         37       4.79566. 192.168.3.11       192.168.3.14       192.168.3.14       192.168.3.14       192.168.3.14         37       4.79566. 192.168.3.11       192.168.3.14       TCP       54       60542 - 5007 [RST, ACK] Seq=2779 Ack=565 Win=64042 Len=0         39       5.795806. 192.168.3.11       192.168.3.40       TCP       54       60542 - 5007 [RST, ACK] Seq=2779 Ack=565 Win=64042 Len=0         Neserved-21: 000011110700       10-2: 0x081ff100       10-2: 0x081ff100       10-2: 0x081ff100       10-2: 0x081ff100         10-3: 0x08000       Reserved-2: 00001404040000000       Reserved-2: 000000       0x081 ff100       0 (														
33       4.49393.       192.168.3.40       TCP       93       [TCP Retransmission]       66542 -> 5007 [PSH, ACK] Seq=2697 Ack=483         34       4.79352.       192.168.3.40       192.168.3.11       HELSOFT       95       MELSOFT RES         35       4.79366.       192.168.3.40       192.168.3.40       192.168.3.40       192.168.3.40       192.168.3.40         36       4.79366.       192.168.3.40       192.168.3.11       TCP       60       [TCP Dup Ack 34#1] 5007 -> 60542 [ACK] Seq=524 Ack=2736 Win=116         37       4.79566.       192.168.3.40       192.168.3.11       H92.168.3.11       H92.168.3.11       H92.168.3.11       H92.168.3.11       H92.168.3.11       H92.168.3.11       H92.168.3.11       H92.168.3.14       H92.168.3.40       TCP       54       60542 -> 5007 [ACK] Seq=2779 Ack=565 Win=64042 Len=0       H92.168.3.14       H92.168.3.40       TCP       54       60542 -> 5007 [RST, ACK] Seq=2779 Ack=565 Win=64042 Len=0       H92.168.3.40       H92.168.3.40       H92.168.3.40       H92.168.3.40       H92.168.3.40       H92.168.3.40       H92.168.3.40       H92.168.3.40														
34       4.79352.       192.168.3.40       192.168.3.11       MELSOFT       95       MELSOFT RES         35       4.79354       192.168.3.40       192.168.3.11       TCP       60       TCP COUP ACK 34#1] 5007 → 60542 [ACK] Seq=524 ACk=2736 Win=116         37       4.79568       192.168.3.40       192.168.3.11       TCP       60       TCP COUP ACK 34#1] 5007 → 60542 [ACK] Seq=524 ACk=2736 Win=116         38       4.83598       192.168.3.11       192.168.3.40       TCP       54       60542 → 5007 [ACK] Seq=2779 Ack=565 Win=64042 Len=0         39       5.79500       192.168.3.11       192.168.3.40       TCP       54       60542 → 5007 [ACK] Seq=2779 Ack=565 Win=64042 Len=0         39       5.79500       192.168.3.11       192.168.3.40       TCP       54       60542 → 5007 [RST, ACK] Seq=2779 Ack=565 Win=64042 Len=0         30       Len: 0x001110700       1D-2: 0x031fff00       1D-2: 0x0304fff00       1D-2: 0x030400         1D-2: 0x030400       Command: 0x1001 (MC Remote RUN)       Sequence 2: 0x0000       Sequence 2: 0x0000         Sequence 2: 0x0000       Command: 0x1001 (MC Remote RUN)       Sis 0 18														
35       4.79354 192.168.3.40       MELSOFT       97       MELSOFT REQ         36       4.79366 192.168.3.40       192.168.3.11       TCP       60       [TCP Dup ACK 34#1] 5007 - 60542 [ACK] Seq=524 Ack=2736 Win=116         38       4.03898 192.168.3.11       192.168.3.11       192.168.3.11       192.168.3.11       192.168.3.40       TCP         39       5.79508 192.168.3.11       192.168.3.40       TCP       54       60542 - 5007 [ACK] Seq=2779 Ack=565 Win=64042 Len=0         39       5.79508 192.168.3.11       192.168.3.40       TCP       54       60542 - 5007 [RST, ACK] Seq=2779 Ack=565 Win=64042 Len=0         30       5.79508 192.168.3.11       192.168.3.40       TCP       54       60542 - 5007 [RST, ACK] Seq=2779 Ack=565 Win=64042 Len=0         Reserved-1: 000011110700         ID-3: 0x00040       ID-3: 0x00040 </td <td></td> <td></td> <td></td> <td></td> <td></td> <td></td> <td></td> <td></td> <td></td> <td>60542 → 500</td> <td>07 [PSH,</td> <td>ACK] Seq=269</td> <td>97 Ack=483</td> <td></td>										60542 → 500	07 [PSH,	ACK] Seq=269	97 Ack=483	
36       4.79366_192.168.3.40       192.168.3.11       TCP       60       [TCP Dup ACK 34#1] 5007 -> 60542       [ACK] Seq=524 Ack=2736 Win=116         37       4.79568_192.168.3.40       192.168.3.11       MELSOFT       95       MELSOFT RES         38       4.8398_192.168.3.11       192.168.3.40       TCP       54       60542 - 5007 [ACK] Seq=2779 Ack=565 Win=64042 Len=0         39       5.79500_192.168.3.11       192.168.3.40       TCP       54       60542 - 5007 [RST, ACK] Seq=2779 Ack=565 Win=64042 Len=0         39       5.79500_192.168.3.11       192.168.3.40       TCP       54       60542 - 5007 [RST, ACK] Seq=2779 Ack=565 Win=64042 Len=0         30       10-1:       0x0011110700       10-2:       0x030fff100       10-2:       0x030ff100         10-3:       0x0000       Data Len:       0x0014 (20)       Win=16       Win=16         MSG Type ID:       0x080c009c       Value       Value       Value       Value       Value         Sequence-2:       0x000c       0x000       0x00c       Value       Valu														
37       4.79568_192.168.3.40       192.168.3.11       MELSOFT       95       MELSOFT RES         38       4.83898_192.168.3.11       192.168.3.40       TCP       54       60542 → 5007       [ACK] Seq=2779       Ack=565       Win=64042       Len=0         39       5.7950_192.102.168.3.11       192.168.3.40       TCP       54       60542 → 5007       [ACK] Seq=2779       Ack=565       Win=64042       Len=0         Reserved-1: 000011110700         ID-3:       0x0014       (20)       MSG       Type ID: 0x0014       (20)         MSG       Type ID:       0x0014       (20)       MSG       MSG       Win=64042       Len=0         Error Code: 0x0014       (20)         MSG       Type ID:       0x000400000000       Command: 0x1001       MC Remote RUN)       Sequence-2:       0x00040400000000         Command:       0x1001       MC Remote RUN)       Sequence-2:       0x00004       0x04 of f3 13 c0 a8 03 28 c0 a8       0       -'.8xXR      E.           08       00 27 d9 38 78 58 52       Ba ed cc d8 08 00 45 00														
38       4.83898       192.168.3.11       192.168.3.40       TCP       54       60542 + 5007       [ACK]       Seq=2779       Ack=565       Win=64042       Len=0         39       5.79500       192.168.3.11       192.168.3.40       TCP       54       60542 + 5007       [RST, ACK]       Seq=2779       Ack=565       Win=64042       Len=0         Reserved-1:       000011110700         ID-1:       0x30840000       Dot       Dot       Dot       Dot       Dot       Seq=2779       Ack=565       Win=64042       Len=0         ID-2:       0x30840000       Dot       D										07 → 60542	[ACK] Se	q=524 Ack=2	736 Win=110	
39       5.79500       192.168.3.11       192.168.3.40       TCP       54       60542 - 5007 [RST, ACK] Seq=2779 Ack=565 Win=64042 Len=0         Reserved-1:       0.000       ID-1:       0x03ac40000       ID-2:       0x03fff00         ID-2:       0x03fff00       ID-3:       0x0004       0x000       ID-3:       0x0004         Data Len:       0x0014 (20)       MSG Type ID:       0x080c009c       VSUb-Header       ISC         Error Code:       0x0000       Command:       0x10010 (MC Remote RUN)       Sequence-2:       0x0000         Sequence-2:       0x000c       0       0.1 79 e8 87 68 7.3 50 18      '.ex.y														
Reserved-1: 000011110700         ID-1: 0x03c40000         ID-2: 0x03ffff00         ID-3: 0x0000         Data Len: 0x014 (20)         MSG Type ID: 0x080c009c         Sub-Header         Error Code: 0x0000         08 00 27 d9 38 78 58 52 8a ed cc d8 08 00 45 00         005 00 10 00 00 00 40 00 00000         Command: 0x1001 (MC Remote RUN)         Sequence-2: 0x000c         008 00 27 d9 38 78 58 52 8a ed cc d8 08 00 45 00         005 00 10 00 00 00 40 00 60 00 40 00 00 00 00         005 00 12 93 00 00 47 00 0b 00 00 00 00         006 00 40 00 47 00 0b 00 00 00 00 00         005 00 12 93 00 00 47 00 0b 00 00 00 00 00         006 00 00 40 40 40 00 00 00 10 01 10 07 00 00         007 00 00 00 00 00 11 110 07 00 00         008 00 21 93 00 00 47 00 0b 00 00 00 00 00         009 00 00 40 40 40 00 00 00 10 01 0 c0 00 00 00 00         000 00 40 40 40 00 00 00 10 01 0 c0 00 00 00         000 00 00 40 40 40 00 00 00 00 10 01 0 c0 00 00 00         000 00 00 40 40 40 00 00 00 00 10 01 0 c0 00 00 00         000 00 00 00 00 10 01 0 0 00 00 00         000 00 00 00 00 10 01 0 c0 00 00 00         000 00 00 00 00 00 10 01 0 c0 00 00 00         000 00 00 00 00 00 10 01 0 c0 00 00 00         000 00 00 00 00 00 10 01 0 c0 00 00 00         000 00 00 00 00 10 01 0 c0														
Reserved-1: 000011110700         ID-1: 0x03e40000         ID-2: 0x03ffff00         ID-3: 0x0000         Data Len: 0x0014 (20)         MSG Type ID: 0x0806009c         Sub-Header         Error Code: 0x0000         Reserved-2: 0000040400000000         Command: 0x1001 (MC Remote RUN)         Sequence-2: 0x000c         08 00 27 d9 38 785 52 8a ed cc d8 08 00 45 00         09 05 100 10 00 00 40 6 f3 13 cc a8 03 28 cc a8         00 05 100 10 30 00 70 00 b0 00 01 11 10 70 00         020 03 00 37 69 38 785 52 8a ed cc d8 08 00 45 00         040 00 e4 03 00 d7 00 0b 00 00 11 11 07 00 00         050 00 e4 03 00 d7 00 0b 00 00 11 11 07 00 00         06 e4 03 00 ff ff 03 00 00 10 01 0c 00 00 00         1       Eror Code (ms_proto.errcode),2 bytes				192.168.3.40	ТСР		54	60542 → 5	007 [RST, AC	K] Seq=2779	Ack=565	Win=64042	Len=0	
ID-1: 0x03r4ff00 ID-2: 0x03rfff00 DD-3: 0x0000 Data Len: 0x080(209c Sub-Header Error Code: 0x0000 Command: 0x1001 (MC Remote RUN) Sequence-2: 0x000c 006 00 27 d9 38 78 58 52 8a ed cc d8 08 00 45 00 ··· * 8xXR ···· E- 006 00 51 00 10 00 00 40 06 13 13 c0 a8 03 28 c0 a8 -0 ··· @ ··· (- 03 0b 13 8f ec 7e 00 01 79 e8 8f e8 c7 33 50 18 -0 ··· @ ··· (- 03 0b 13 8f ec 7e 00 01 79 e8 8f e8 c7 33 50 18 -0 ··· @ ··· (- 040 00 e4 03 00 ff ff 03 00 00 11 11 07 00 00 														
ID-2: 0x03ffff00         ID-2: 0x03ffff00         ID-3: 0x0000         Data Len: 0x0014 (20)         MSG Type ID: 0x080c009c         Sub-Header         Error Code: 0x0000         Command: 0x1001 (MC Remote RUN)         Sequence-2: 0x000c         08 00 27 d9 38 78 58 52 8a ed cc d8 08 00 45 00         00 51 00 10 00 00 44 06 f 31 13 c0 a8 03 28 c0 a8         00 51 00 10 00 00 44 06 f 31 32 c0 a8 03 28 c0 a8         00 51 00 10 00 00 47 09 b0 00 00 11 11 07 00 00         22 da 0 21 93 00 00 17 00 b0 00 co 00 11 10 00 00         03 0b 13 8f ec 7e 00 01 79 e8 8f e8 c7 33 50 18         040 00 e4 03 00 ff ff 03 00 00 14 00 9c 00 0c 08 00         050 00 00 00 00 00 00 00 10 10 10 c0 00 00 00         050 00 00 00 00 00 00 10 10 10 c0 00 00 00         050 00 00 07 00 01 01 00 10 c0 00 00 00         050 00 00 00 00 00 10 10 10 cc 00 00 00 00         050 01 00 00 07 00 01 01 00 10 co 00 00 00         050 01 00 00 07 00 01 01 00 10 co 00 00 00														
ID-3: 0x0000 Data Len: 0x0014 (20) MSG Type ID: 0x080c009c Sub-Header Error Code: 0x0000 Command: 0x1001 (MC Remote RUN) Sequence-2: 0x000c 08 00 27 d9 38 78 58 52 8a ed cc d8 08 00 45 00 · ' 8xXR ·····E 00 51 00 10 00 00 40 06 f3 13 c0 a8 03 28 c0 a8 · Q····Q····(· 03 0b 13 8f ec 7e 00 01 79 e8 8f e8 c7 33 50 18 ···································														
Data Len: 0x0014 (20) MSG Type ID: 0x080c009c         Sub-Header         Error Code: 0x0000 Reserved-2: 0000040400000000 Command: 0x1001 (MC Remote RUN) Sequence-2: 0x000c         08 00 27 d9 38 78 58 52 8a ed cc d8 08 00 45 00 00 51 00 10 00 00 40 06 f3 13 c0 a8 03 28 c0 a8 2d a0 21 93 00 00 d7 00 bb 00 00 11 11 07 00 00 00 e4 03 00 ff ff 03 00 00 14 00 9c 00 cc 08 00 00 00 00 00 40 40 00 00 00 10 01 0c 00 00 00 00 00 00 00 40 40 00 00 00 10 01 0c 00 00 00 00 00 00 00 40 40 00 00 00 10 01 0c 00 00 00 00 00 00 00 00 40 40 00 00 00 00 10 01 0c 00 00 00 00 00 00 00 00 40 40 00 00 00 00 10 01 0c 00 00 00 00 00 00 00 00 40 49 (100.0%)														
MSG Type ID: 0x080c009c         Sub-Header         Error Code: 0x0000         Reserved-2: 0x0000         Command: 0x1001 (MC Remote RUN) Sequence-2: 0x000c         00       08 00 27 d9 38 78 58 52 8a ed cc d8 08 00 45 00         00       10 00 00 40 06 6f 31 3 co a8 03 28 co a8         00       01 00 00 40 06 6f 31 3 co a8 03 28 co a8         00       10 00 00 40 06 ff 31 3 co a8 03 28 co a8         01       00 00 00 00 00 00 00 00 00         02       03 00 17 9e 88 ff e8 c7 33 50 18         00       e4 03 00 ff ff 03 00 00 11 11 07 00 00         01       00 00 00 00 00 00 00 10 01 0 co 00 00 00         02       03 00 0f ff ff 03 00 00 14 00 9c 00 cc 08 00         03       00 00 00 00 00 00 00 00 00 00 00														
<ul> <li>Sub-Header</li> <li>Error Code: 0x0000</li> <li>Reserved-2: 0x00040400000000</li> <li>Command: 0x1001 (MC Remote RUN)</li> <li>Sequence-2: 0x000c</li> <li>08 00 27 d9 38 78 58 52 8a ed cc d8 08 00 45 00</li> <li>0.1 00 00 40 06 f3 13 co a8 03 28 co a8</li> <li>0.1 00 00 10 00 00 40 06 f3 13 co a8 03 28 co a8</li> <li>0.1 00 00 01 00 00 40 06 f3 13 co a8 03 28 co a8</li> <li>0.1 00 00 01 00 00 40 06 f3 13 co a8 03 28 co a8</li> <li>0.1 00 00 01 00 00 00 40 06 f3 13 co a8 03 28 co a8</li> <li>0.1 00 00 01 10 00 00 40 06 f1 11 07 00 00</li> <li>1 00 00 e4 03 00 eff ff 03 00 00 11 00 00 co 88 00</li> <li>1 00 00 e4 03 00 eff ff 03 00 00 10 01 0c 00 00 00</li> <li>1 00 00 00 00 00 00 00 00 00 00 00</li> <li>1 00 00 00 00 00 00 00 00 00 00 00</li> <li>1 00 00 00 00 00 00 00 00 00 00 00 00</li> <li>1 00 00 00 00 00 00 00 00 00 00 00 00 00</li></ul>														
Error Code: 0x0000         Reserved-2: 0000040400000000         Command: 0x1001 (MC Remote RUN)         Sequence-2: 0x000c         000       08 00 27 d9 38 78 58 52 8a ed cc d8 08 00 45 00      E.         001       00 51 00 10 00 00 40 06 f3 13 c0 a8 03 28 c0 a8														
Command: 0x1001 (MC Remote RUN) Sequence-2: 0x000c         08       00 27 d9 38 78 58 52       8a ed cc d8 08 00 45 00       ····8xXR ····E·         00       51 00 10 00 00 40 06 f3 13 c0 a8 03 28 c0 a8       ····································		Error Cod	de: 0x0000											
Sequence-2: 0x000c         000       08 00 27 d9 38 78 58 52 8a ed cc d8 08 00 45 00       · ' · 8xXR · · · · E·         000       51 00 10 00 00 40 06 f3 13 c0 a8 03 28 c0 a8       · Q · · · · Q · · · · · · · · · · · · ·	-	Reserved	-2: 000004040000000	0										
08       00       27       d9       38       78       58       52       8a       ed       c       d8       00       27       d9       38       78       58       52       8a       ed       c       d8       00       27       d9       38       78       58       52       8a       ed       c       d8       00       ed       d8       d9       28       c       a8       d3       28       c0       a8       d3       28       c0       a8       d2       co       co       co       co       co       co       d9       d9       b1       18       fc       co       co<		Command:	0x1001 (MC Remote	RUN)										
010       00       51       00       10       00       61       10       00       61       10       00       61       10       00       61       10       00       61       10       00       61       10       00       61       71       92       81       62       73       50       18		Sequence-	-2: 0x000c											
010       00       51       00       10       00       61       10       00       61       10       00       61       10       00       61       10       00       61       10       00       61       10       00       61       71       92       81       62       73       50       18	0000	00 00 27 0	0 20 70 50 52 00	od oc d8 89 88 45 88										
020       03 0b 13 8f ec 7e 00 01 79 e8 8f e8 c7 33 50 18         2d a0 21 93 00 00 d7 00 0b 00 00 11 11 07 00 00         030 0e 40 30 0f ff 03 00 00 14 00 9c 00 0c 08 00         040 00 e4 03 00 ff ff 03 00 00 10 01 0c 00 00 00         050 00 00 00 404 00 00 00 01 01 0 c 00 00 00         050 00 00 00 e4 04 00 00 00 00 00         050 00 00 00 e4 04 00 00 00 00         050 00 00 00 e4 04 00 00 00 00         050 00 00 00 e4 04 00 00 00 00         050 00 00 00 e4 04 00 00 00 00         050 00 00 00 e4 04 00 00 00 00         050 00 00 00 e4 04 00 00 00 00         050 00 00 00 e4 04 00 00 00 00         050 00 00 00 e4 04 00 00 00 00 00         050 00 00 00 e4 04 00 00 00 00 00         050 00 00 00 e4 04 00 00 00 00 00         050 00 00 00 e4 04 00 00 00 00 00         050 00 00 00 e4 04 00 00 00 00 00         050 00 00 00 e4 04 00 00 00 00 00         050 00 00 00 e4 04 00 00 00 00 00         050 00 00 00 e4 04 00 00 00 00 00         050 00 00 00 00 00 00 00 00 00 00         050 00 00 00 00 00 00 00 00 00 00 00 00														
00       e4       03       00       ff       f6       03       00       14       00       9       00														
050 00 00 00 04 04 00 00 00 00 10 01 0c 00 00 00 e e e e e e e e e e e e e e		2d a0 21 9	3 00 00 d7 00 0b 0	00 00 11 11 07 00 00										
Error Code (ms_proto.errcode),2 bytes Packets: 49 · Displayed: 49 (100.0%) Profile: Defaul														
	0050	00 00 00 0	4 04 00 00 00 00 3	10 01 0C 00 00 00	Received the second second									
											(100.000)		-	-
	<b>V P</b>	Error Code (	ms_proto.errcode),2 bytes						Packets: 49	· Displayed: 49	(100.0%)		Profile:	Default

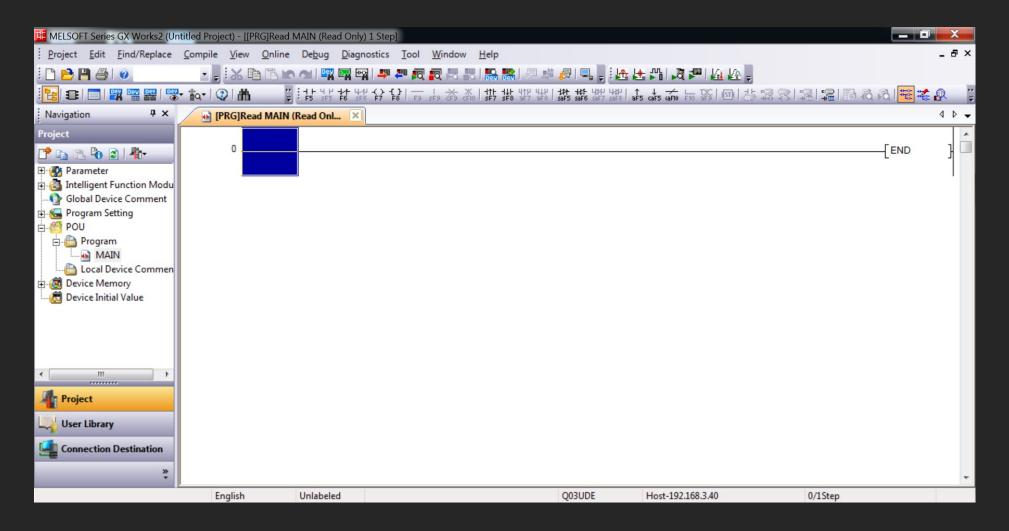


### **Before Overwriting the PLC program**





## After Overwriting the PLC program





# The Potential Impact of Attacks Using the MELSOFT Protocol

Series	iQ-R Series		Q Series		iQ	)-F	L Series	F Series		
Туре	Module Based		Module Based		Module	e Based	Sed Module Based (without Ethernet Module)		Module Based	
Module	CPU Module	Ethernet Module	CPU Module	Ethernet Module	CPU Module			CPU Module	Ethernet Module	
Impact by Melsoft	*Yes (EWS-PLC)	*Yes (EWS-PLC)	Yes (EWS-PLC)	Yes (EWS-PLC)	*Yes (EWS-PLC)	*Yes (EWS-PLC)	Yes (EWS-PLC)	Yes (EWS- PLC)	Yes (EWS-PLC)	
Impact by Melsec (SLMP)	Yes (HMI-PLC)	Yes (HMI-PLC)	**Yes (HMI-PLC)	Yes (EWS-PLC)	Yes (HMI-PLC)	Yes (HMI-PLC)	N/A	N/A	N/A	

\* Without MELSOFT Authentication, we can take over the device directly \*\* Can't use file-related commands



© 2021 TXOne Networks Inc.

#### Potential Impact of Attacks Using the MELSOFT Protocol (Cont.)

- Remote Run/Stop to Interrupt the Process
- Overwrite PLC Program to Change the Completed Control Process
- Read/Write the Data to Change the Small Part Control Process
- Malicious Files in the PLC



...

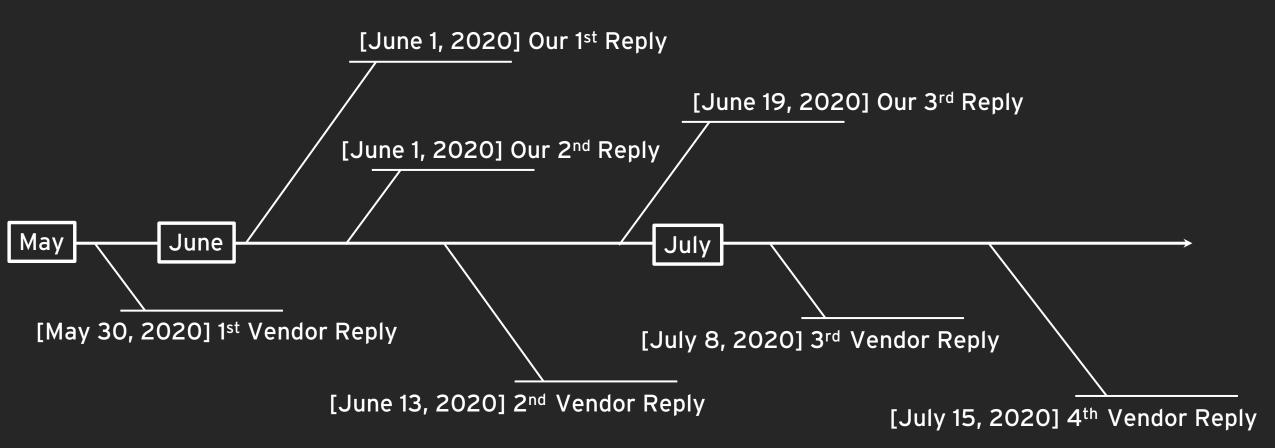
#### MITRE ATT&CK<sup>®</sup> Matrix for Industrial Control Systems

Initial Access	Execution	Persistence	Privilege Escalation	Evasion	Discovery	Lateral Movement	Collection	Command and Control	Inhibit Response Function	Impair Process Control	Impact
Data Historian Compromise	Change Operating Mode	Modify Program	Exploitation for Privilege Escalation	Change Operating Mode	Network Connection Enumeration	Default Credentials	Automated Collection	Commonly Used Port	Activate Firmware Update Mode	Brute Force I/O	Damage to Property
Drive-by Compromise	Command-Line Interface	Module Firmware	Hooking	Exploitation for Evasion	Network Sniffing	Exploitation of Remote Services	Data from Information Repositories	Connection Proxy	Alarm Suppression	Modify Parameter	Denial of Control
Engineering Workstation Compromise	Execution through API	Project File Infection		Indicator Removal on Host	Remote System Discovery	Lateral Tool Transfer	Detect Operating Mode	Standard Application Layer Protocol	Block Command Message	Module Firmware	Denial of View
Exploit Public- Facing Application	Graphical User Interface	System Firmware		Masquerading	Remote System Information Discovery	Program Download	I/O Image		Block Reporting Message	Spoof Reporting Message	Loss of Availability
Exploitation of Remote Services	Hooking	Valid Accounts		Rootkit	Wireless Sniffing	Remote Services	Man in the Middle		Block Serial COM	Unauthorized Command Message	Loss of Control
External Remote Services	Modify Controller Tasking			Spoof Reporting Message		Valid Accounts	Monitor Process State		Data Destruction		Loss of Productivity and Revenue
Internet Accessible Device	Native API						Point & Tag Identification		Denial of Service		Loss of Protection
Remote Services	Scripting						Program Upload		Device Restart/Shutdown		Loss of Safety
Replication Through Removable Media	User Execution						Screen Capture		Manipulate I/O Image		Loss of View
Rogue Master							Wireless Sniffing		Modify Alarm Settings		Manipulation of Control
Spearphishing Attachment									Rootkit		Manipulation of View
Supply Chain Compromise									Service Stop		Theft of Operational Information
Wireless Compromise © 2021 TXOne N	etworks Inc.								System Firmware		

# A Story of Reporting the Vulnerability



#### Timeline of Reporting the Vulnerability





#### [May 30, 2020] 1st Vendor Reply

•••


Thank you for your report. We were happy to disclose it. We do have a reply from the vendor and the CERT:

"Thank you for pointing out the issue.

We have confirmed the content. The authentication process you pointed out is not to protect the customer's security, but to prevent connection to devices of other companies.

Therefore, we concluded that the issue you pointed out <u>was not a</u> <u>vulnerability (not applicable)."</u>

ZDI will close the report. Please let us know if you believe this is an unfair reply or if you think anything was missed or if you have questions.



Vendor



....

### [June 1, 2020] Our 1st Reply

•••

First of all, we think this is an unfair reply and please allow me to describe why we think so. The reason we show as follows:

- 1. In this issue, we perform reverse engineering on GxWork2, and extract the security design problem of simple authentication. If we directly connect to PLC without this authentication process, we can not control PLC and will receive error code such as "0x4006 initial communication failed". By passing the authentication, we can ask the PLC to do many things, such as, replacing PLC program, read/write memory...
- 2. Although it is to prevent connection to devices of other companies, the bypass of this authentication process still will lead to an attacker can fake EWS and send any unauthenticated command to PLC. We can not say this is not a vulnerability because the original design idea was used to prevent connection to devices of other companies.

TXOne

#### [June 1, 2020] Our 2<sup>nd</sup> Reply

In addition to the reply of the previous mail, there are some questions. What is the purpose of preventing connection to devices of other companies? Is it meaning that the EWS (i.e. Gx Works 2) might connect to a PLC which is not a Mitsubishi series PLC? If it is true, then why Gx Works 2 needs to send the command OxO114 with the 32 bytes payload which based on the OxdaOOOOff 10 bytes payload to the PLC? It looks like a mutual authentication, right? Could you kindly provide some comment and description for this?

TXOne

As our observation, the PLC will not respond legal content if we do not pass the authentication when we are trying to use the command 0x0401 (batch read device) to read data.

Based on this, we think it is used to protect PLCs which not be manipulated by non-EWS. If our thinking is wrong, and why Mitsubishi PLCs do not respond correctly when we are trying to read data with command 0x0401? Could you kindly provide some comment and description for this too?



#### [June 13, 2020] 2<sup>nd</sup> Vendor Reply

Thank you for pointing out the issue. The followings are answers in response to your questions. Q1. What is the purpose of preventing connection to devices of other companies? Is it meaning that the EWS (i.e. Gx Works 2) might connect to a PLC which is not a Mitsubishi series PLC? If it is true, then why Gx Works 2 needs to send the command OxO114 with the 32 bytes payload which based on the OxdaOOOOff 10 bytes payload to the PLC? It looks like a mutual authentication, right? Could you kindly provide some comment and description for this?

A1. The purpose is not to protect the data in Mitsubishi PLCs. According to the past business strategy (enclosing strategy), Mitsubishi PLCs and Mitsubishi product groups (GX Works2 and HMI products, etc.) were sold in complete sets, and we made it not easy to connect to other companies' equipment.

Assume that another company's HMI is connected to Mitsubishi PLC, but not for that GX Works2 is connected to another company's PLC.

In addition, this authentication is used for combining our products, thus transmitting data between each other.

Furthermore, this authentication process has been carried in order to ensure interconnectivity with previous versions. <u>Now, without bypassing this authentication process, data in Mitsubishi PLC can also be operated by</u> other companies' equipment by using the public protocol (SLMP).

However, assuming that malicious third-parties may use the mechanism of public protocol (SLMP) to make attacks, we have given guidelines in the manuals in order to protect data in PLC such as installing a firewall or using various security functions of Mitsubishi PLC.





Vendor




# [June 13, 2020] 2<sup>nd</sup> Vendor Reply (Cont.)

#### •••

Q2 As our observation, the PLC will not respond legal content if we do not pass the authentication when we are trying to use the command 0x0401 (batch read device) to read data.

Based on this, we think it is used to protect PLCs which not be manipulated by non-EWS. If our thinking is wrong, and why Mitsubishi PLCs do not respond correctly when we are trying to read data with command 0x0401? Could you kindly provide some comment and description for this too?

A2. As mentioned in answer 1, this authentication is used for combining Mitsubishi products, PLC judges that the connection does not come from Mitsubishi products and adopts a nonresponsive mechanism.





#### [June 19, 2020] Our 3rd Reply

The authentication is used for combining Mitsubishi products. And data in Mitsubishi PLCs can be operated by using the public protocol, SLMP, too.

We think we can understand the thinking of the Mitsubishi team.

The data in Mitsubishi PLCs can be operated by using the public protocol, SLMP.

For example, command 0x0401 for reading device memory, command 0x1401 for writing device memory...

And, by using SLMP command Ox1001/Ox1002/..., we can ask Mitsubishi PLCs to run/stop/..., respectively.


However, by using SLMP command 0x0101, we are not allowed to read the CPU model name on Mitsubishi Q PLCs via the CPU built-in Ethernet port.

It is available only on the Ethernet module.

In contrast, by forging EWS, we are allowed not only to use command OxO1O1 to read the CPU model name, but also to use command OxObO5 to read CPU Serial Number..., etc.

It means that the authentication is not only used for combing Mitsubishi products because it provides more functionalities. Of course, it could be a strategy to show customers that, hey, buying a complete set of Mitsubishi products would be better than buying Mitsubishi PLCs only because our products know each other better.





**TXOne** 

## [June 19, 2020] Our 3rd Reply (Cont.)

We know that we are able to manipulate the files on Mitsubishi Q PLCs via FTP to do the similar things. For example, we connect to a Mitsubishi Q PLC via FTP, using guote stop to stop it first, using delete/mdelete to remove the MAIN.QPG, , using put to upload a new MAIN.QPG, using quote pm-write to write data to the program memory, and then guit. After rebooting, the motor behavior will be changed.

In addition, we know that SLMP also supports file operation commands, like open/close/write/read/... Unfortunately, these commands are only available on the Ethernet module, and we do not have it. So we are unable to verify whether we can manipulate the MAIN.QPG by using SLMP like what we do by forging EWS. Could you please kindly have some comments on it?

If we can do the similar things via SLMP, then passing the authentication may not be a threat for Mitsubishi.



**TXOne** 

#### [July 8, 2020] 3rd Vendor Reply

We have received this reply from the vendor:

"In Q series, due to the product strategy, there are some functional differences between the CPU built-in Ethernet port and the Ethernet module. Therefore, Q series CPU module supports command of device read/write, but does not support file operation command. However, considering usability, we eliminated the functional differences of each module in the next-generation model MELSEC iQ-R series, so the CPU module also supports file operation command.

In iQ-R series, it is possible to use SLMP to operate MAIN.QPG file just as possible to operate it by forging EWS.

Therefore, we don't think it is a problem to bypass authentication."

Since the case is not being considered as an issue by the vendor and will have no fix, we will proceed to close the case on our end.

Thank you for your contributions to our program and we look forward to your future submissions.

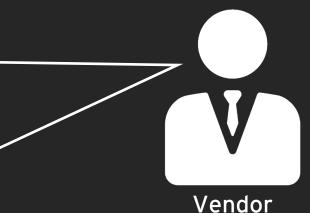




## [July 15, 2020] 4<sup>th</sup> Vendor Reply

We have received the following request from the vendor:

"We would appreciate it if you could add a comment to the information submitted to the conference that this issue is not a vulnerability in Mitsubishi Electric products."





...





TXOne



© 2021 TXOne Networks Inc.

# Mitigation and Closing Remarks



## **Detection, Protection and Mitigation**

- Short-term effective options
  - Detecting and protecting ICS/SCADA protocols that can't be patched or which the vendor will not patch
  - We will provide a Lua plugin for analyzing the MELSOFT protocol
  - We will provide <u>Snort rules for detecting and protecting MELSOFT</u> <u>traffic</u>



#### **Snort Detection Demo**

[\*\*] [1:202107011:1] Melsoft 0x0114 MS Authentication [\*\*] [Classification: Others] [Priority: 3] {TCP} 192.168.3.11:60542 -> 192.168.3.40:5007
[\*\*] [1:202107012:1] Melsoft 0x1002 MC Remote STOP [\*\*] [Classification: Others] [Priority: 3] {TCP} 192.168.3.11:60542 -> 192.168.3.40:5007
[\*\*] [1:202107013:1] Melsoft 0x1001 MC Remote Run [\*\*] [Classification: Others] [Priority: 3] {TCP} 192.168.3.11:60542 -> 192.168.3.40:5007

- alert tcp any any -> any 5007 (msg: "Melsoft 0x0114 MS Authentication"; flow:to\_server,established; content:"|57 00|"; offset:0; depth:2; content:"|01 14|"; distance:31; within:2; classtype:others; sid:202107011; rev:1;)
- alert tcp any any -> any 5007 (msg: "Melsoft 0x1002 MC Remote STOP"; flow:to\_server,established; content:"|57 00|"; offset:0; depth:2; content:"|10 02|"; distance:31; within:2; classtype:others; sid:202107012; rev:1;)
- alert tcp any any -> any 5007 (msg: "Melsoft 0x1001 MC Remote Run"; flow:to\_server,established; content:"|57 00|"; offset:0; depth:2; content:"|10 01|"; distance:31; within:2; classtype:others; sid:202107013; rev:1;)
- alert tcp any any -> any 5007 (msg: "Melsoft 0x1829 MC Write to File"; flow:to\_server,established; content:"|57 00|"; offset:0; depth:2; content:"|18 29|"; distance:31; within:2; classtype:others; sid:202107014; rev:1; )



#### **Detection, Protection and Mitigation**

- Mid-to-long-term complete planning
  - 1. Security awareness for ICS vendors
  - 2. Defense-in-Depth from the outside
  - 3. Security design in protocols and other components from the inside
  - 4. Secure ICS/SCADA ecosystems in the future

## Keep the Operation Securely Running



#### Thanks for Listening

Mars Cheng (@marscheng\_) Selmon Yang

